



Radio and Antenna Systems

Robert (Bob) Lombaerde, WB6WGM 15 October 2020





- HTs and attached antennas
- Mobile operation
- Home base stations
- Q & A





How long is an RF cycle?

- Speed of light 299,792,458 meters/sec
- Frequency is 146.445 MHz (Mcycles/sec)
- Length 1 cycle = m/s / c/s = meters/cycle





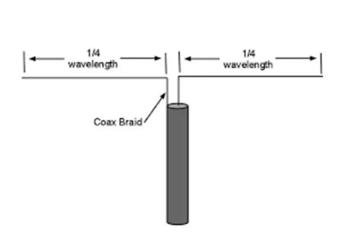
Let's simplify the math

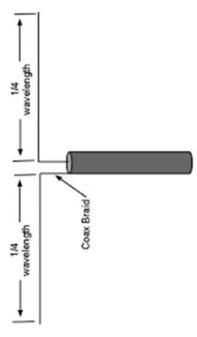
- Speed of light = 300,000,000 meters/sec
- Frequency is 150 MHz (Mcycles/sec)
- Length 1 cycle = m/s / c/s = meters/cycle
- 300,000,000 / 150,000,000 = 2 meters

2m = 80.5958 inches = length of 1 cycle



- Half wave at 2 meters is ~40 inches
- Quarter wave at 2 meters is ~20 inches





South County ARES




Baofeng antenna possibilities

South County ARES

- The Baofeng OEM antenna = 6.5 inches
- A quarter wave at 2m is ~ 20 inches
- There is a compromise between convenience and efficiency
- Quarter wave length at 70 cm = 6.5 inches
- Internal components "make" the antenna look longer electrically on 2 m yet allow operation on 70 cm



Comet GP-15 internals





The antenna connection on the Baofeng is a reverse SMA

South County ARES

- An adapter is an option for conversion
- Possible direct screw-in antennas:

```
Nagoya NA-771 $17.00
```

Diamond SRJ77CA \$ 25.00

Comet SMA-24J \$ 25.00



Let's go mobile with the HT

South County ARES

- NC in Redwood City PD can hear a 5 Watt HT on 2 meters using a mag-mount antenna
- Antenna installation: permanent or temporary?
 Drill a hole, attach mount, use mag-mount
- Vehicle acts as ground plane
- Mount antenna in middle of the roof
- Second option on the trunk
- Interface to HT may require adapter
- Use speaker mike for convenience in vehicle

Mobile Antenna Possibilities Hershey "Kiss", Larsen 2/70







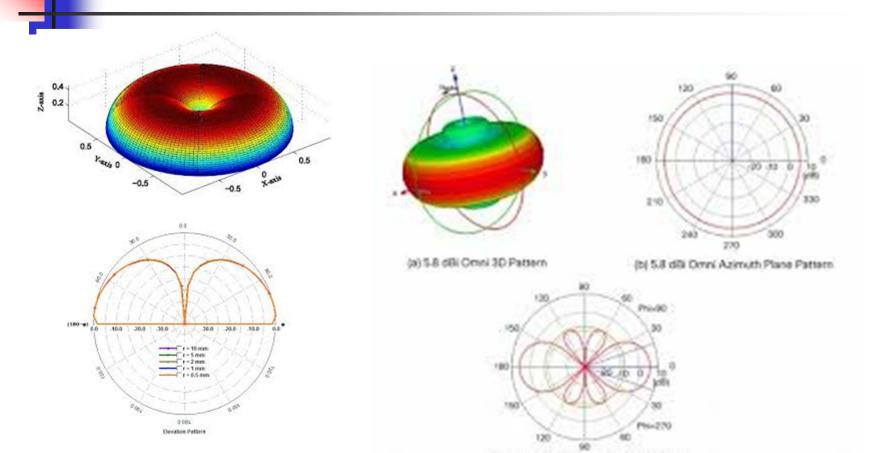


Taller is better?

- Is 5 watts out, 5 watts out?
- Quarter wave antennas are the baseline
- 5/8 and half-wave gain antennas will focus more energy to the horizon than upward – achieving relative gain



1/4 vs 5/8 antenna pattern

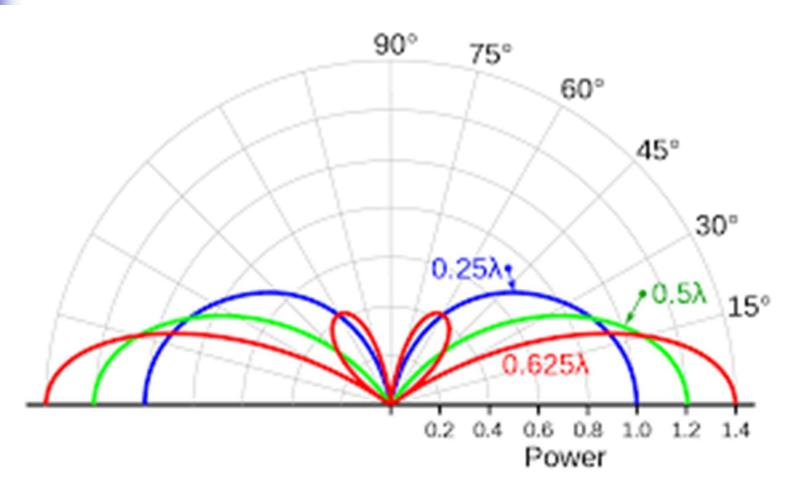


(c) 5.8 dB Orni Elevation Plane Pattern





1/4 vs 1/2 vs 5/8 antennas








1/4 vs 1/2 vs 5/8

- Ground plane needed for ¼ and 5/8
- ½ single band only
- ½ easy dual band 2m and 70 cm with reasonable length ~39 inches
- 5/8 no 2 and 70 cm options
- 2m 5/8 will tune on 6m, length ~48"



Interface HT to cable









Mobile Radio system

- Instead of HT install a mobile radio
- Dual band radio recommended: 2/70
- Use same vehicle antennas as with HT
- Make sure power handling of antenna is adequate
- 12 Volts supplied by vehicle
- More power, better range, more reliable comms, install securely


Yaesu FT-8900 remote head installation















Home Base Station

- A mobile rig is usually used as a base station for its higher power and heat dissipation, longer talk power
- 12V power supply or battery required
- Connect the rig to an external antenna on the roof
- A mag-mount on a metal cabinet works too, check how well it works inside

Yaesu, FT-8100 dual band and 12V Power Supply











Base dual band antennas

- Diamond X50A 2/70 5.6 ft
- Comet GP-3
 2/70 5.9 ft
- Mount antenna high, with no obstructions
- Use low loss quality coax cable
- Buy cable with connectors installed



Coax loss at 100 ft

	LMR- 1200	LMR- 900	LMR- 600	1/2" Superflex	LMR- 400	Belden 9913F7	9914	RG214 RG213	17572	Belden RG8X	LMR- 200	LMR- 195	RG- 58/U
Frequency/Size	1.200"	0.870"	0.590"	0.520"	0.405"	0.405"	0.400"	0.405"	0.240"	0.242"	0.195"	0.195"	0.195
30 MHz	0.209	0.288	0.421	0.561	0.7	0.8	0.8	1.2	1.3	2.0	1.8	1.8	2.5
50 MHz	0.272	0.374	0.547	0.730	0.9	1.1	1.1	1.6	1.7	2.5	2.3	2.3	3.1
150 MHz	0.481	0.658	0.964	1.29	1.5	1.7	1.7	2.8	3.0	4.7	3.9	4.0	6.2
220 MHz	0.589	0.803	1.18	1.58	1.8	2.1	2.1	3.5	3.7	6.0	4.8	4.8	7.4
450 MHz	0.864	1.17	1.72	2.32	2.7	3.1	3.1	5.2	5.3	8.6	6.9	7.0	10.6
900 MHz	1.27	1.70	2.50	3.41	3,9	4.4	4.5	8.0	7.6	12.8	9.9	9.9	16.5
1,500 MHz	1.69	2.24	3.31	4.57	5.1	6.0	0.1000	2000	9.9	35921	12.7	12.9	






External Antennas

- Waterproof connections with tape, wrap bottom up, so layered tape acts like roof shingles shedding water
- Provide service loops and drip loops
- Provide lightning protection, DC grounding



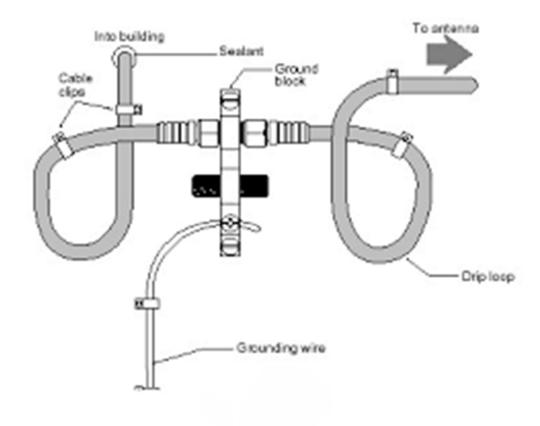
Service Loop, Drip Loop













Q & A

■ Over – to you